Full Length Article



Biochemical and Morphological Characteristics of Leaves and their Relation with Infestation of Selective Piercing-Sucking Pests on Cucumber (*Cucumis sativus*), Okra (*Abelmoschus esculentus*) and Eggplant (*Solanum melongena*)

Hamdi S. Abd El-Karim^{1*}, Marguerite A. Rizk¹ and Ibrahim A.A. Mohamed²

¹Vegetable, Medicinal & Aromatic Plant Mite Department, Plant Protection Research Institute, Agricultural Research Center, Giza 12619, Egypt

²Botany Department, Faculty of Agriculture, Fayoum University, Fayoum 63514, Egypt

*For correspondence: hamdielshal@gmail.com; hsfatouh@gmail.com; https://orcid.org/0000-0001-6730-2474

Received 15 September 2023; Accepted 17 February 2024; Published 18 March 2024

Abstract

The present study was undertaken on cucumber (*Cucumis sativus* L.), okra (*Abelmoschus esculentus* L.) and eggplant (*Solanum melongena* L.) to investigate the effect of some leaf chemical and morphological characteristics on the infestation of spider mite (*Tetranychus urticae* Koch), aphid (*Aphis* spp.), whitefly (*Bemisia tabaci* Gen.) and thrips (*Thrips tabaci* L.). The appropriate chemical analysis methods have been used to estimate the leaf chemical constituents. The morphological traits of the leaf surface were determined using a Scanning Electron Microscopy. Our data indicated that the aphid population negatively related with presence of high phenolic compounds in eggplant. Positive correlation was found between population of *T. urticae*, *B. tabaci* and *T. tabaci*, and between lowest ratios of each of phenols, P and K. Furthermore, the lowest numbers of *T. urticae* and *T. tabaci* were recorded on okra plant with the highest value of chlorophyll. The lowest content of proteins negatively correlated with the pests population on cucumber plant. The results showed that the highest ratios of all tested pests. We concluded that the cucumber exhibited high susceptibility for infestation of these pests. Okra was highly resistant against infestation of spider mite and thrips. Eggplant showed high resistance against infestation of aphids and thrips compared to the cucumber. Our study suggested that leaf chemical and morphological characteristics can affect the susceptibility or tolerance of the plant against pest infestation. © 2024 Friends Science Publishers

Keywords: Phytochemical constituents; Leaf surface traits; Plant defense; Sucking pests; Infestation density

Introduction

Cucumber (*Cucumis sativus* L.) is a widespread vegetable crop worldwide (Wehner and Guner 2004). It is grown in Egypt as a summer crop in the open field during March to September (Alkharpotly *et al.* 2019). Cucumber is a major vegetable crop with important economic and biological value (Che and Zhang 2019). Eggplant (*Solanum melongena* L.) is a warm-weather crop and one of the most prevalent vegetable crops worldwide, especially in Africa, subtropical regions, Southeast Asia and the Middle East (FAO 2017; Chapman 2019). Eggplant fruit is a rich source of numerous nutrients, carbohydrates, dietary fiber, protein, vitamins, essential minerals and some bioactive compounds (Oladosu *et al.* 2021; Mahamad *et al.* 2022). Okra *Abelmoschus esculentus* L. (Moench.) is one of the most common and popular summer vegetable crops in Egypt due

to its delicious taste and high nutritional value (Abdel-Fattah *et al.* 2020). Okra is cultivated in tropical, subtropical, and warm temperate climates in different countries (Durazzo *et al.* 2018; Islam 2019). Okra fruit has a high moisture content, rich in nutrients, and is important source of vitamins, minerals, proteins, carbohydrates, and lipids (Al-Shawi *et al.* 2020; Dantas *et al.* 2021). The total cultivated area in Egypt reached 24184, 63233 and 9408 hectares (ha) in 2022 producing 593901, 1972593 and 118055 tons with an average of 24.56, 31.18 and 12.55 tons/ha for cucumber, eggplant and okra respectively, (Anonymous 2023).

Sucking insect pests are most notorious group of pests for agricultural crops. Unlike most chewing insect pests, sucking insect pests cause more severe damage to the crops (Yadav and Rathee 2020). Sucking insect pests such as aphids, whitefly and thrips are common sucking pests of vegetables. Extensive feeding by these pests not only results

To cite this paper: El-Karim HSA, MA Rizk, IAA Mohamed (2024). Biochemical and morphological characteristics of leaves and their relation with infestation of selective piercing-sucking pests on cucumber (*Cucumis sativus*), okra (*Abelmoschus esculentus*) and eggplant (*Solanum melongena*). Intl J Agric Biol 31:383–392

in plant damage and yield reduction, but it also predisposes plants to various pathogens that increase the severity of damage and crop losses (Khan *et al.* 2020; Rani *et al.* 2020).

The spider mite, Tetranychus urticae Koch is considered in particular one of the most dangerous pests in different regions of the world (Grbić et al. 2011; Abad et al. 2019) and affects a very wide range of plants. It is particularly predominant in intensive agricultural systems and affects crops by its direct feeding (Gorman et al. 2001). The intensive feeding of mites combined with a rapid increase in population size has a negative effect on the physiology of the whole plant, as well as the yield and quality (Archer and Bynum 1993; Suekane et al. 2012). The increase in T. urticae population and its feeding cause leaf malformation and a web formation occurs on the plant apex (Jakubowska et al. 2022). It causes significant losses in the yield of many important economic crops (Salman 2007). Sucking pests are causing serious damage to agricultural and horticultural crops by reducing their quantity and quality (Ward et al. 2002; Hassan 2009; Rani et al. 2020).

Plants differ in their degree of susceptibility to infestation and level of damage, and this is due to many various factors, including the morphological and chemical characteristics of the plant. Plant direct defense against insect herbivores is involved both physical and chemical barriers which hinder insect herbivore's development and reproduction (Tibebu 2018). Plants have a variety of defense mechanisms to defend themselves from pest attack, and these include structural and chemical defenses (Pedras and Yaya 2015; Lev-Yadun 2016). Plants also use several morphological and biochemical defenses to withstand insect herbivores (War *et al.* 2020). Besides, these characteristics are also crucial for crop yield and quality, which are fundamental criteria in selecting resistant varieties (Amin *et al.* 2016).

The crops have intrinsic chemical defenses to protect themselves from pests. Improving the capabilities of these defensive factors could have the potential to help improve agricultural pest management (Yactayo-Chang *et al.* 2020).

Plant morphological traits such as trichomes, spines and cell wall are the first defense line against piercingsucking insect pests and have a substantial role in plant resistance to phytophages (Hanley *et al.* 2007; He *et al.* 2011; War *et al.* 2012). Trichomes play a principal role in plant defense against many plant pests, and that include both toxic and deterrent effects (Chamarthi *et al.* 2010).

Leaf characteristics may affect the preference and activity of herbivores (Gianoli and Hannunen 2000) and then impact the herbivore assemblages (Peeters 2002). Because there are many types of hairs on different plant species, their defensive roles differ against plant-feeding pests (Steinite and Ievinsh 2003).

Plant biochemical defense mechanisms against herbivores are a wide range, highly dynamic, and affect directly and indirectly (War *et al.* 2012). Defense mechanism and nutritional factor of plant often influence the host choice and potential behavior of herbivores (Bernays and Chapman 1994).

Therefore, the main purpose of this work was to investigate the impact of chemical content and the morphological characteristics of the leaves against infestation of two spotted spider mite, aphids, whitefly and thrips on cucumber, eggplant and okra plants. The population dynamic of these pests was also monitored.

Materials and Methods

The field studies

The field experiment was carried out at Ibshway, Fayoum Governorate, Egypt during summer 2021. Three different vegetable crops: *C. sativus* L. (Cucurbitaceae), *A. esculentus* L. (Malvaceae) and *S. melongena* L. (Solanaceae) were chosen for this study.

Plant cultivation: The growing season extended from February to June 2021. All cultivars were sown on the same date with the same surrounding environmental conditions. The three crops were cultivated in late February in an area around 0.20 ha divided into three plots of about 700 m²/crop, and each plot divided into three equal replicates using Randomized Complete Block Design. Normal agricultural practices were followed with no pesticides applied in the entire experimental area throughout the study period.

Population of sucking pests: The occurrence of the phytophagous mite (*T. urticae* Koch (Tetranychidae), aphids (Aphididae), whitefly {*Bemisia tabaci* Genn. (Aleyrodidae)} and thrips {*Thrips tabaci* L. (Thripidae)} were investigated under open field conditions.

The investigation started after three weeks from planting date (February 24, 2021). Randomly 25 leaves per replicate were taken weekly from the different plant portions representing all cultivated area for each crop. The picked leaves were held in separate sample bag which were properly labeled and individually examined in the laboratory under a binocular. The number of spider mite was counted in 2.5cm² area on the leaf lower surface according to Kumar *et al.* (2015), while the number of aphids, whitefly and thrips was counted in the whole leaf surface as described by Poe (1980).

Laboratory studies

Chemical analysis of plant leaves to determine certain biochemical constituents: Non-infested leaf samples of cucumber, okra and eggplant were taken and transferred to the Research Park, Faculty of Agriculture, Cairo University for chemical analysis. Some chemical components of leaves were determined as follows: Total carbohydrates were extracted and estimated according to (Kostas *et al.* 2016). Total protein was calorically examined by ninhydrin reagent as described by (Lee and Takabashi 1966). Total phenols were assessed by Folin-Ciocateu method as modulated by

(Singleton and Rossi 1965). Total chlorophyll in leaf extracts was determined colorimetrically as defined by Holden (1965).

Macro-elements NPK analysis: Plant macronutrients NPK were estimated in the analysis laboratory of the Soil, Water and Environment Research Institute (SWERI), Agricultural Research Center (ARC), Giza, Egypt.

Total nitrogen was determined using Micro-Kjeldahl method according to (A.O.A.C. 1970). Vanadomolybdate yellow method spectrophotometrically was used to estimate Phosphorus content in plant sample as stated by (Jackson 1973). A flame photometer was used to measure potassium (K) content in plant leaf sample as applied by (Jackson 1973).

Scanning Electron Microscopy (SEM) of plant leaf surface: Leaf samples of cucumber, okra and eggplant plants were collected and scanned using a Scanning Electron Microscopy (SEM) (Joel JSM. 5200LA) at the Applied Center for Entomonematodes (ACE), Faculty of Agriculture, Cairo University, Egypt. SEM technique was used as described in previous studies (Karnowsky 1965; Fischer *et al.* 2012). Trichome and stomata measurements were determined with the AnalySIS®3.2 software program for image analysis (Olympus-Hamburg, Germany) and their frequency (n/mm²).

Statistical analysis

InfoStat software package was used to detect significant differences. Mean values of all studied variables were separated by Duncan's multiple range test (Duncan 1955) ($P \le 0.05$). The significance was determined using Pearson's correlation coefficient at P = 0.05.

Results

Population dynamics of the main sucking pests

The data indicated the population dynamics of certain sucking pests (spider mite, aphid, whitefly and thrips) on three vegetable crops (cucumber, okra and eggplant) during 2021 season (Table 1).

Population of *T. urticae***:** The population of *T. urticae* was observed on cucumber throughout the growing season. The population gradually increased in high numbers to reach the peak at the end of the season (June 9) with 852.0 individuals and 3325.7 eggs. The total number reached 1771.3 individuals and 10770.0 eggs.

In contrast to infestation in cucumber, *T. urticae* was recorded in eggplant and okra plants with low numbers. The total number reached 116.0 individuals and 458.7 eggs in eggplant, and less numbers were observed on okra leaves in a few samples throughout the season and the total number recorded was 31.3 individuals and 78.3 eggs (Table 1).

Population of aphids: The population of aphids was observed in cucumber at the beginning of the season on the

17th of March 34.7 individuals and reached the peak 136.3 individuals at the end of March and then the population declined to reach 5.3 individuals in mid of April. Thereafter the population increased to record 115.0 individuals at the end of April and then gradually reduced to 9.0 individuals at the end of the season. The total number recorded was 676.0 individuals/season.

In okra, aphids observed at the end of March with 5.7 individuals and progressively increased to reach the peak 177.7 individuals on the 5th of May, then greatly decreased to record 2.0 individuals in the 3rd week of May. After that significantly increased to 104.3 individuals at the end of the season. The total number reached 624.7 individuals/season. In contrast, only few numbers of aphids were recorded in eggplant throughout the season with total number of 35.0 individuals/season (Table 1).

Population of whitefly: The infestation of *B. tabaci* was observed throughout the season in the three crops. High numbers of *B. tabaci* were recorded in cucumber throughout the season, the highest number was registered in the 2^{nd} week of May 909.0 nymphs. The total number reached 5216.7 nymph/season. In contrary to the population of whitefly in cucumber, low total numbers were recorded 552.0 and 458.3 nymphs/season in eggplant and okra, respectively (Table 1).

Population of thrips: *T. tabaci* was recorded with high numbers in cucumber at the beginning of the season and recorded highest number 309.0 individuals on the 24th of March, then population gradually decreased to record 26.0 individuals in mid April. Thereafter the population increased with fluctuating numbers to reach 278.0 individuals at the end of the season. The total number of *T. tabaci* recorded was 1707.0 individuals/season. Contrarily, few total numbers were recorded in eggplant and okra (44.0 and 11.0 individuals/season, respectively) (Table 1).

The relation between population of the certain piercingsucking pests and some leaf chemical characteristics

The data in Table 2 reveal the relationship between the pest population density and the plant type. Table 3 shows the relationship among the biochemical constituents (total chlorophyll mg/kg, total protein%, total carbohydrates g/100 g, total phenols g/100 g, N%, P% and K%) and plant type. These results are described as follows:

The mean number of *T. urticae* (mobile stages & eggs) on cucumber 1771.33 and 10770.00 was significantly higher than those recorded in eggplant and okra 116.00 & 458.67 and 31.33 & 78.33, respectively (Table 2). Highly negative correlation (r = -0.60 and -0.95) was found between *T. urticae* (mobile stages and eggs) and the highest value of total chlorophyll 46.72 mg/kg in okra, while positive relation (0.75 and 0.58) was found in cucumber (Table 4). Non-significant positive correlation (0.01 and 0.23) was found between *T. urticae* and the ratio of total carbohydrates in cucumber, whilst this correlation was negative (-0.63 and

Crop	Pest		Sampling date								Total	Average					
			17/03/2021	24/03/2021	31/03/2021	07/04/2021	14/04/2021	21/04/2021	28/04/2021	05/05/2021	12/05/2021	19/05/2021	26/05/2021	02/06/2021	09/06/2021		
								No.	of pest	/25 leav	ves						
Cucumber	T. urticae	M. stages Eggs	8.3 25.7	5.0 32.3	36.0 112.0	25.0 171.7	7.3 47.3	17.0 136.7	61.7 290.3	30.0 222.0	84.7 847.7	105.0 1173.7	124.0 1958.0	415.3 2427.0	852.0 3325.7	1771.33 10770.00	136.26 828.46
	Aphid sp.		34.7	5.3	136.3	34.0	5.3	33.7	115.0	112.7	45.7	66.3	53.0	25.0	9.0	676.00	52.00
	B. tabaci		39.0	158.0	115.3	123.7	144.0	107.0	279.0	333.3	909.0	632.7	783.3	894.0	698.3	5216.67	401.28
	T. tabaci		146.0	309.0	149.7	106.7	26.0	27.3	76.3	63.0	168.3	70.3	162.7	123.7	278.0	1707.00	131.31
Okra	T. urticae	M. stages	1.7	1.0	6.3	6.0	0.7	1.7	1.0	4.7	0.0	1.3	0.7	3.3	3.0	31.33	2.41
		Eggs	2.3	5.7	16.7	11.7	0.0	0.7	4.7	26.0	0.0	3.7	1.0	5.0	1.0	78.33	6.03
	Aphid sp.		0.7	0.0	5.7	3.0	14.0	24.0	139.0	177.7	6.0	2.0	85.3	63.0	104.3	624.67	48.05
	B. tabaci		25.7	23.0	32.0	43.3	12.0	11.0	45.3	63.0	36.7	51.7	48.0	35.3	31.3	458.33	35.26
	T. tabaci		0.3	2.7	0.7	0.7	0.3	2.0	0.0	1.0	1.0	0.7	0.7	0.0	1.0	11.00	0.85
Eggplant	T. urticae	M. stages	2.0	12.0	10.3	4.7	14.0	9.0	8.7	1.0	5.7	4.3	5.3	9.3	29.7	116.00	8.92
		Eggs	7.3	20.3	42.0	10.7	62.7	57.0	17.7	0.7	20.3	23.0	19.0	35.0	143.0	458.67	35.28
	Aphid sp.		0.3	7.3	1.7	0.7	0.3	5.3	1.0	5.3	7.7	4.0	0.0	0.0	1.3	35.00	2.69
	B. tabaci		23.0	67.3	60.0	76.0	67.3	47.7	23.7	24.0	55.3	35.3	25.3	34.0	13.0	552.00	42.46
	T. tabaci		2.0	3.7	11.7	1.7	3.7	2.7	3.0	1.3	2.7	3.3	2.3	4.7	1.3	44.00	3.38

Table 1: Mean number and population fluctuation of certain sucking pests on cucumber, okra and eggplant plants during Summer season, 2021

Table 2: Mean ± SD of certain sucking pests in cucumber, okra and eggplant plants during 2021 season

Plant sample	Pest species									
		T. urticae	Aphid spp	B. tabaci	T. tabaci					
	Individuals	Eggs								
Cucumber	1771.33a ± 197.64	$10770.0a \pm 812.62$	$676.00a \pm 90.70$	$5216.67a \pm 355.17$	$1707.00a \pm 218.17$					
Okra	$31.33b \pm 6.66$	78.33b ±10.50	$624.67b \pm 57.57$	$458.33b \pm 75.66$	$11.00b \pm 5.57$					
Eggplant	$116.00b \pm 27.62$	$458.67b \pm 66.88$	$35.00b \pm 7.00$	$552.00b \pm 77.70$	$44.00b \pm 13.45$					
ANOVA 5%	**	**	**	**	**					

Means with the same letter not significant ($P \le 0.05$) using Duncan Multiple Range Test

(**) highly significant

Table 3: Mean ± SD of some leaf chemical characteristics in cucumber, okra and eggplant plants during 2021 season

Plant sample			Leaf chemical ch	aracteristics			
	Total chlorophyll mg/Kg	Total protein%	Total carbohydrates g/100 g	Total phenols g/100 g	N%	P%	K%
Cucumber	$32.26b\pm0.44$	$11.11c \pm 0.11$	$3.79c \pm 0.14$	$0.04b\pm0.005$	$2.12a\pm0.04$	$0.34a \pm 0.04$	$1.09a\pm0.03$
Okra	$46.72a\pm0.42$	$17.33b\pm0.12$	$4.82b\pm0.17$	$0.03c \pm 0.004$	$3.23b\pm0.08$	$0.23b\pm0.04$	$0.83c\pm0.05$
Eggplant	$31.54b \pm 0.46$	$19.24a\pm0.16$	$8.10a \pm 0.11$	$0.06a \pm 0.003$	$3.79c\pm0.19$	$0.27ab\pm0.02$	$1.62b\pm0.05$
ANOVA 5%	**	**	**	**	**	ns	**

Means with the different letters are significant ($P \le 0.05$) using Duncan Multiple Range Test

(**) highly significant, (ns) no significant

-0.37) in eggplant. Otherwise, highly negative relation (-0.85 and -0.72) and (-98 and -99) was recorded with P 0.34, 0.27 & 0.23% in cucumber and eggplant, respectively, however this correlation was positive (0.16 and 0.99) in okra. Furthermore, the population of *T. urticae* (moving stages) was negatively correlated (-0.80 and -0.50) with the ratios of K and N 0.83 and 3.23% in okra respectively, but this correlation was positive (0.30 and 0.65) with eggs of *T. urticae*.

The lowest mean number of aphids recorded with eggplant 35.0 that positively correlated (0.10) with the lowest value of total chlorophyll 31.54 mg/Kg. Highly significant negative correlation (-0.95 and -1.00) was found between the population of aphids and the ratios of total protein 11.11 and 19.24% in cucumber and eggplant respectively, while the population was positively correlated

(0.25) with the total protein 17.33% in okra. For the correlation between the aphid population and total carbohydrates 4.82, 8.10 and 3.79 g/100 g was negative (-0.51 and -0.11) in okra and eggplant, however was positive (0.65) in cucumber, respectively (Tables 3 and 4). Highly significant positive correlation (0.94 and 0.70) was reported between the aphid population and the total phenols 0.03 and 0.04 g/100 g in okra and cucumber, respectively. Correspondingly, a highly significant negative correlation (-0.97) was investigated with the highest value of total phenols 0.06 g/100 g in eggplant. On the other hand, strong negative correlation was found between the aphid population and the ratios of N, P and K (-0.84, -0.31 and -1.00) and (-1.00, -0.93 and -0.65) in cucumber and eggplant, respectively. On contrast, positive correlation with N, P and K (0.89, 0.39 and 1.00) was registered in okra,

Plant		Cucumber					Okra			Eggplant				
Pest	T. urticae	Aphid sp.	B. tabaci	T. tabaci			Aphid sp.	B. tabaci	T. tabaci	T. urtica	ıe	Aphid sp.	B. tabaci	T. tabaci
Leaf characteristic	Mobile stages	Eggs			Mobile stag	es Eggs				Mobile stages	Eggs			
Total carbohydrates	+0.01	+0.23 +0.65	+0.36	+0.82	-0.02	-0.95	-0.51	-0.67	+0.60	-0.63	-0.37	-0.11	+0.13	-0.50
Total phenols	+0.07	+0.29 +0.70	+0.42	+0.85	-0.61	+0.55	+0.94	+1.00	-0.97	-0.67	-0.86	-0.97	-1.00	-0.78
Total chlorophyll	+0.75	+0.58 +0.14	+0.47	-0.10	-0.60	-0.95	+0.09	-0.24	+0.02	+0.62	+0.35	+0.10	-0.15	+0.48
Total protein	-0.52	-0.70 -0.95	-0.79	-1.00	+0.30	+1.00	+0.25	+0.56	-0.36	-0.80	-0.94	-1.00	-0.99	-0.89
N	-0.29	-0.49 -0.84	-0.60	-0.95	-0.50	+0.65	+0.89	+0.99	-0.93	-0.79	-0.94	-1.00	-0.99	-0.88
Р	-0.85	-0.72 -0.31	-0.62	-0.07	+0.16	+0.99	+0.39	+0.67	-0.49	-0.98	-0.99	-0.93	-0.81	-1.00
K	-0.73	-0.86 -1.00	-0.92	-0.98	-0.80	+0.30	+1.00	+0.97	-1.00	-0.96	-0.83	-0.65	-0.45	-0.90
Trichome density	+0.92	+0.98 +0.96	+1.00	+0.86	-0.98	-0.52	+0.71	+0.44	-0.63	+1.00	+0.92	+0.79	+0.62	+0.97
Trichome length	-0.37	-0.15 + 0.32	-0.02	+0.54	-0.97	-0.09	+0.95	+0.80	-0.91	+0.57	+0.30	+0.04	-0.21	+0.43
Trichome thickness	+0.08	-0.14 -0.58	-0.27	-0.76	-0.31	+0.80	+0.77	+0.93	-0.83	-0.77	-0.93	-0.99	-0.99	-0.86
Stomatal density	-0.12	+0.11 +0.56	+0.24	+0.74	+0.22	-0.85	-0.70	-0.90	+0.78	+0.73	+0.49	+0.25	+0.01	+0.61
Stomatal aperture	-0.77	-0.89 -1.00	-0.95	-0.97	+0.36	+1.00	+0.19	+0.50	-0.30	-0.06	+0.25	+0.49	+0.69	+0.11
area														
Stomatal dimension	+0.97	+0.89 +0.58	+0.82	+0.37	-0.74	-0.88	+0.27	-0.06	-0.16	+0.11	-0.20	-0.44	-0.65	-0.05
length														
Stomatal dimension	-0.10	-0.32 -0.72	-0.44	-0.87	+0.22	-0.85	-0.70	-0.90	+0.78	-0.94	-1.00	-0.98	-0.89	-0.98
width														

Table 4: The correlation between the pest population and leaf chemical and morphological characteristics in cucumber, okra and eggplant plants

Correlation coefficient: (+) positive correlation; (-) negative correlation

respectively (Table 4).

The *B. tabaci* infestation was observably higher in cucumber with mean number 5216.67 than in eggplant and okra 552.00 & 458.33, respectively (Table 1). A positive relationship (0.36 & 0.13) was found between *B. tabaci* and the value of total carbohydrates in cucumber and eggplant respectively, while this relation was negative (-0.76) in okra (Table 4).

Negative relation (-0.24 & -0.15) was found between *B. tabaci* and the total chlorophyll in okra and eggplant, respectively, however this relation was positive (0.47) in cucumber. Similarly, considerable negative relationship was observed with N, P and K (-0.60, -0.62 & -0.92) and (-0.99, -0.81 & -0.45) in cucumber and eggplant, respectively. On contrary, this relation was highly positive with N, P and K (0.99, 0.67 & 0.97) in okra, respectively (Table 4).

The correlation between *T. tabaci* population and the values of each of total protein, carbohydrates, phenols, N, P and K was negative (-0.89, -0.50, -0.78, -0.88, -1.00, and -0.90), while was positive (0.48) with total chlorophyll in eggplant, respectively. Also in cucumber, negative relationship was found with protein, N, P, K and chlorophyll (-1.00, -0.95, -0.07, -0.98 and -0.10), but was positive with carbohydrates and phenols (0.82 and 0.85), respectively. Likewise, negative relation was obtained in okra with the ratios of protein, phenols, N, P and K (-0.36, -0.97, -0.93, -0.49 and -1.00), whilst was positive with carbohydrates and chlorophyll (0.60 and 0.02), respectively (Table 4).

The relation between population of the certain piercingsucking pests and some leaf morphological characters

The relation between the population of piercing-sucking pests and certain leaf morphological traits (trichomes and stomata) is elucidated in Tables (1 and 4). The morphology of leaf hairs is photographed using SEM as illustrated in (Fig. 1, 2 and 3).

Trichome density 7.20, 4.89 and 4.49 no/mm²,

trichome length 470.06, 461.96 and 370.18 μ m, and stomatal density 569.80, 321.68 and 239.39 no./mm² in cucumber higher than in eggplant and okra, respectively. Hence, *T. urticae, B. tabaci* and *Thrips tabaci* infestation in cucumber was significantly higher than in eggplant and okra (Table 5).

Moreover, high significant positive relationship was found between *T. urticae* (mobile stages and eggs) and each of the trichome density (0.92 and 0.98) and stomatal length (0.97 and 0.89), while negative relation was recorded with trichome length (-0.37 and -0.15) and stomatal dimension width (-0.10 and -0.32) in cucumber, respectively. On contrast, negative correlation was observed with trichome density (-0.98 and -0.52) and stomatal length (-0.74 and -0.88) in okra, respectively. In eggplant, the population of *T. urticae* positively correlated with trichome density (1.00 and 0.92) and trichome length (0.57 and 0.30), while was negatively correlated with stomatal dimension width (-0.94 and -1.00), respectively (Table 4).

For aphids on cucumber, highly positive correlation was found with trichome density, stomatal density and stomatal dimension length (0.96, 0.56 and 0.58), while was highly negative with trichome thickness, stomatal aperture area and stomatal dimension width (-0.58, -1.00 and -0.72), respectively. In okra, this correlation was positive with trichome density, stomatal dimension length, trichome thickness and stomatal aperture area (0.71, 0.27, 0.77 and 0.19), but was negative with stomatal density and stomatal dimension width (-0.70 and -0.70), respectively. In eggplant, the population of aphids positively correlated with trichome density, stomatal density and stomatal aperture area (0.49, 0.25 and 0.49), whilst was negatively correlated with stomatal dimension length, trichome thickness and stomatal dimension width (-0.44, -0.99 and -0.98), respectively (Table 4).

For *B. tabaci*, also in cucumber positive relation was recorded with trichome density, stomatal density and stomatal dimension length (1.00, 0.24 and 0.82), and was

	Table 5: Mean \pm SD of s	ome leaf morpholo	gical characteristics i	n cucumber, okra and	d eggplant plants	during 2021 season
--	------------------------------------	-------------------	-------------------------	----------------------	-------------------	--------------------

Plant sample			Leaf r	norphological chara	cteristics (± SD)		
	Trichome density	Trichome length	Trichome	Stomatal density	Stomatal	Stomatal dimensions	Stomatal dimensions
	(no/mm ²)	(µm)	thickness (µm)	(no./mm ²)	aperture area	(length; μ m)	(width; μ m)
Cucumber	$7.20a \pm 0.83$	$470.06a \pm 32.51$	$75.44b\pm0.60$	$569.80a \pm 71.23$	$19.76a \pm 5.77$	$12.87b \pm 0.34$	$10.26c \pm 1.27$
Okra	$4.49b\pm0.56$	$370.18b\pm34.49$	93.91ab ± 10.67	$239.39b\pm41.46$	$28.17a\pm9.32$	$15.20b\pm0.81$	$11.36b \pm 0.53$
Eggplant	$4.89b\pm0.68$	461.96a±23.83	$100.34a\pm7.76$	$321.68b\pm44.82$	$13.01a\pm1.33$	$27.34a\pm3.44$	$16.11a \pm 0.52$
ANOVA 5%	*	*	ns	**	ns	**	**

Means with the different letters are significant ($P \le 0.05$) using Duncan Multiple Range Test

(**) highly significant, (*) significant, (ns) no significant

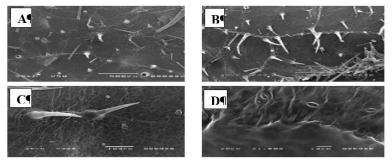


Fig. 1: Scanning electron micrographs on the abaxial leaf epidermis (lower surface) of cucumber (*Cucumis sativus* L.). (A, B) simple hairs (straight trichomes), (C) simple hairs (appressed trichomes), (D) stomata




Fig. 2: Scanning electron micrographs on the abaxial leaf epidermis (lower surface) of okra (*Abelmoschus esculentus* L.). (A) simple hairs (trichomes with pedestal), (B) appressed stellate trichomes, (C) sessile trichomes, (D) stomata




Fig. 3: Scanning electron micrographs on the abaxial leaf epidermis (lower surface) of eggplant (*Solanum melongena* L.). (A, B, C) appressed stellate trichomes, (D) stomata

negative with trichome thickness, stomatal aperture area and stomatal dimension width (-0.27, -0.95 and -0.44), respectively. The relation differed in okra whereas was

positive with trichome density, trichome thickness and stomatal aperture area (0.44, 0.93 and 0.50), nevertheless was negative with stomatal density, stomatal dimension length and stomatal dimension width (-0.90, -0.06 and -0.90), respectively. Similarly, different correlations were observed in eggplant whereas the population was positively correlated with trichome density, stomatal density and stomatal aperture area (0.62, 0.01 and 0.69), yet was negatively correlated with stomatal dimension length, trichome thickness and stomatal dimension width (-0.65, - 0.99 and -0.89), respectively (Table 4).

For T. tabaci on cucumber, comparable as formerly mentioned with aphids and B. tabaci, the correlation was positive with trichome density, stomatal density and stomatal dimension length (0.86, 0.74 and 0.37), however was negative with trichome thickness, stomatal aperture area and stomatal dimension width (-0.76, -0.97 and -0.87), respectively. Otherwise in okra, the population was positively correlated with stomatal density and stomatal dimension width (0.78 and 0.78), but was negatively correlated with trichome density, stomatal dimension length, trichome thickness and stomatal aperture area (-0.63, -0.16, -0.83 and -0.30), respectively. Furthermore, in eggplant the relationship was positive with trichome density, stomatal density, trichome length and stomatal aperture area (0.97, 0.61, 0.43 and 0.11), yet was negatively correlated with stomatal dimension length, trichome thickness and stomatal dimension width (-0.05, -0.86 and -0.98), respectively (Table 4).

In general, highly significant positive correlation was obtained between the population of aphids, whitefly and thrips with trichome density in cucumber, while this correlation was highly significant negative with stomatal aperture area. Also in eggplant, there was a significant positive correlation between these insect pests and trichome density; however, this correlation was significantly negative with trichome thickness and stomatal dimension width. As for okra, these pests differed in their correlation with each of the morphological features (Table 4).

Discussion

Cucumber, okra and eggplant significantly varied in their infestation with the different sucking pests. The highest numbers of two spotted spider mite *T. urticae* was obtained in cucumber plants during June and its increase was associated with an increase in temperature. Mustafa and Al Mallah (2021) mentioned that heat and humidity are suitable for growth and reproduction of mites.

In this study, the highest numbers of aphids were recorded in cucumber and it coincides with the findings of Bayoumy *et al.* (2017), who indicated that squash plants harbored higher numbers of *Aphis* spp.

The population of *Thrips tabaci* was greatly higher in cucumber than in eggplant and okra, and the highest number was recorded during March. Comparable result was obtained in previous studies in which, by who reported that *T. tabaci* population on onion plants was peaked in February, March and April (Hendawy *et al.* 2011; El-

Fakharany et al. 2012).

It is well known that high levels of K can reduce the volume of accumulated amino acids, that can decrease sucking pest infestation (Jansson and Ekbom 2002; Leite *et al.* 2011). Thus, we found a negative relationship between the number of aphids and the highest ratio of K. However, this is in contrast with the findings of Bayoumy *et al.* (2017) who found a positive correlation between the population of *Aphis* spp and the higher values of total proteins, carbohydrates and N in squash plants.

Our results revealed that the spider mite *T. urticae* infested cucumber plants greatly more than okra 1771.3 and 31.3 individuals that may be due to phenolic content 0.04 and 0.03 g/100 g in cucumber and okra, respectively. This may be due to the higher ratios of carbohydrates, protein, nitrogen and phenols, despite the negative correlation between mites and these components, in eggplant leaves. Similarly, Helmi and Rashwan (2015) demonstrated a negative relationship between the infestation of sucking insects and phenol content in some solanaceous cultivars. Further, Kielkiewicz and Vrie (1990) mentioned that phenolic compounds have been pointed out as an important factor mediating plant resistance to spider mites.

Population density of *T. tabaci* was significantly higher in cucumber plants, that were positively related with total phenols and carbohydrates, while it was negatively related with total protein and nitrogen. Similar findings were reported by El-Fakharany and Knany (2018) who pointed out positive correlation between population density of *T. tabaci* and each of chlorophyll content, total phenols and P. However, this correlation was negative with total protein, N and K. These results are supported by the findings of Wahyuni *et al.* (2021) who indicated that some chemical compounds gave a significant negative correlation with feeding damage by thrips in Gladiolus varieties.

Okra leaves contained a higher ratio of chlorophyll than cucumber and eggplant, that may due to vegetation type, growth nature and plant composition. El-Fakharany and Knany (2018) suggested that the high chlorophyll content in lettuce may cause the nature shading of lettuce leaf growth compared to the other crops which have low chlorophyll content.

Moreover, in regard to the chlorophyll content in okra and eggplant, the population of aphids and *T. tabaci* was positively correlated with total chlorophyll, while a negative correlation was found with *B. tabaci*. This finding is confirmatory with Elanchezhyan *et al.* (2008) who reported that the total chlorophyll was positively correlated with plant injury caused by aphids. Total protein in cucumber and eggplant showed negative correlation with aphid and *B. tabaci* population, while this correlation was positive in okra. This result is contradictory to Hegab *et al.* (2014) who mentioned that the *B. tabaci* population was positively correlated with proteins in eggplant varieties.

Furthermore, the mite infestation in okra and eggplant was positively correlated with all chemical characteristics

measured, except only total chlorophyll in eggplant, and protein and P in okra. Ali et al. (2015) revealed that the correlation between the mite infestation and total carbohydrates was positive; however, it was negative with total carotenes in five tomato hybrids. Kamel et al. (2019) reported that the mite population was positively related with total carbohydrates and nitrogen, but the relation was negative with total phenols in pea leaves, while Abdallah et al. (2018) indicated a significant positive correlation between T. urticae infestation and total phenol, while a significant negative correlation was recorded with total protein, chlorophyll and carbohydrates in three squash cultivars. Comparable results were obtained in previous studies in which the correlation between sucking pests infestation and biochemical leaf components was positive or negative in different crops (Khan et al. 2015; Kharbangar et al. 2015; Shah et al. 2016).

Plant morphological factors often affect the mechanisms of pest locomotion, feeding, digestion and oviposition (Kumar 1984). Our findings clearly showed that leaf morphological traits significantly affected the population density of considered pests. For example, from the results obtained, these pests had a positive relation with trichome density and stomatal density, while had a negative relation with trichome thickness and stomatal dimension width in cucumber and eggplant. For okra, trichome (density, length and thickness) positively affected the population of aphids and B. tabaci, however it negatively affected the population of T. tabaci and T. urticae. Stomatal density and stomatal dimension width negatively affected the population of aphids and *B. tabaci*, while it positively affected the population of *T*. tabaci and T. urticae. These results corroborate the findings of El-Samahy and Saad (2010) who stated the high significant positive correlation between leaf trichome density and population of T. urticae and B. tabaci, while negative correlation was recorded with A. gosssypii in three soybean varieties. Similarly, Abdallah et al. (2018) noted a positive correlation between mite population and leaf trichome density in three squash cultivars.

Identically results were obtained by Hasanuzzaman *et al.* (2016) who stated that the number of whitefly was positively correlated with leaf trichome density and length in different varieties of eggplant. Similarly, Harish *et al.* (2023) indicated that the leaf trichome density and trichome length showed a significant positive correlation with the whitefly population on soybean genotypes. Consequently, leaves having lower trichome density considered more resistance against *B. tabaci* infestation (Ayyasamy and Baskaran 2005). In addition, whitefly population was positively correlated with trichome length in eggplant (Singh *et al.* 2002; Hasanuzzaman *et al.* 2016), and beans (Oriani *et al.* 2005).

Conclusion

Although cucumber leaves contained the lowest ratios of

proteins, carbohydrates and nitrogen, were highly infested with all the investigated pests. This may be due to some leaf morphological traits such as trichome density, trichome length and stomatal density. It can be concluded that neither the chemical components nor the morphological characteristics alone can always be the main reason for the susceptibility or resistance of plants against pests, but this can be attributed to more than one of these factors. On the basis of these results, it is possible to increase plant resistance against pests by improving the morphological and chemical characteristics of plants using advanced agricultural technology and by developing resistant plant varieties.

Author Contributions

HSA planned the experiments, HSA and MAR interpreted the results and made the write up, HSA and IAA statistically analyzed the data and made illustrations.

Conflicts of Interest

All authors declare no conflicts of interest.

Data Availability

Data presented in this study will be available on a fair request to the corresponding author.

Ethics Approval

Not applicable in this paper

References

- Abad MKR, SAA Fathi, G Nouri-Ganbalani, B Amiri-Besheli (2019). Effects of strip intercropping of eggplant with soybean on densities of two-spotted spider mite *Tetranychus urticae*, species diversity of its natural enemies, and crop yield. *Iran J Plant Prot Sci* 50:27– 39
- Abdallah AA, MH Abdel-Halim, MM Ghallab, HG Azzam, (2018). Susceptibility of three squash cultivars to the two spotted spider mite, *Tetranychus urticae* (Acari: Tetranychidae) infestation in relation to phyto-chemical components of the leaves. *Egypt J Plant Prot Res Inst* 1:153–167
- Abdel-Fattah BES, AG Haridy, HS Abbas (2020). Response to planting date, stress tolerance and genetic diversity analysis among okra (Abelmoschus esculentus (L.) Moench.) varieties. Genet Resour Crop Evol 67:831–851
- Ali FS, AM Afifi, EMA El-Saiedy, MM Ahmed (2015). Effect of phytochemical components, morphological and histological leaf structure of five tomato hybrids on *Tetranychus urticae* Koch infestation. Acarines J Egypt Soc Acarol 9:23–30
- Alkharpotly AA, MN Shehata, KGAE Rasheed (2019). The performance of cucumber plants (*Cucumis sativus* L.) as affected by organic and NPK mineral fertilization under plastic houses conditions at arid region. J Plant Prod Mans Univ 10:551–558
- Al-Shawi AA, MF Hameed, NH Ali, KA Hussain (2020). Investigations of phytoconstituents, antioxidant and anti-liver cancer activities of *Saueda monoica* Forssk extracted by microwave-assisted extraction. *Asian Pac J Cancer Prevent* 21:2349–2355

- Amin MR, R Afrin, SJ Suh, YJ Kwon (2016). Infestation of sucking insect pests on five cotton cultivars and their impacts on varietal agronomic traits, biochemical contents, yield and quality. SAARC J Agric 14:11–23
- Anonymous (2023). Economic Affairs Sector, Ministry of Agriculture and Land Reclamation. Cairo, Egypt
- A.O.A.C (1970). Official Methods of Analysis. In: Association of Official Agriculture Chemists, 16th edn. Washington DC, USA
- Archer TL, EDJ Bynum (1993). Yield loss to corn from feeding by the Banks grass mite and two-spotted spider mite (Acari: Tetranychidae). *Exp Appl Acarol* 17:895–903
- Ayyasamy R, P Baskaran (2005). Influence of certain leaf characters of brinjal accessions with incidence of *Bemisia tabaci*. J Food Agric Environ 3:333–334
- Bayoumy MH, SS Awadalla, MA El-Gendy, NE El-Lawatay (2017). Comparative morphology and chemical composition of plant leaf and their relation with population density of certain piercing-sucking insect pests. J Plant Prot Path Mans Univ 8:31–37
- Bernays EA, RF Chapman (1994). Chemicals in plants. In: Host-plant Selection by Phytophagous Insects, pp:14–60. Bernays EA, RF Chapman (Eds.). Chapman & Hall, New York, USA
- Chamarthi SK, HC Sharma, KL Sahrawat, LM Narasu, MK Dhillon (2010). Physico-chemical mechanisms of resistance to shoot fly, *Atherigona soccata* in sorghum, *Sorghum bicolor*. J Appl Entomol 135:446–455
- Chapman MA (2019). Introduction: The importance of eggplant. In: *The Eggplant Genome*, pp:1–10. Chapman MA (Ed.). Springer, Cham, Switzerland
- Che G, XL Zhang (2019). Molecular basis of cucumber fruit domestication. *Curr Opin Plant Biol* 47:38–46
- Dantas TL, FCA Buriti, ER Florentino (2021). Okra (Abelmoschus esculentus L.) as a potential functional food source of mucilage and bioactive compounds with technological applications and health benefits. Plants 10:1683
- Duncan DB (1955). Multiple range and multiple F tests. Biometrics 11:1-41
- Durazzo A, M Lucarini, E Novellino, EB Souto, P Daliu, A Santini (2018). Abelmoschus esculentus (L.): Bioactive components' beneficial properties—Focused on antidiabetic role—For sustainable health applications. *Molecules* 24:38
- Elanchezhyan K, RKM Baskaran, DS Rajavel (2008). Influence of intercrops on incidence of major pests of brinjal and their natural enemies. Ann Plant Prot Sci 16:87–91
- El-Fakharany SKM, RE Knany (2018). The Relationship between the biochemical leaf components and the population density of the onion thrips and land snails attacking some vegetable crops. J Plant Prot Path Mans Univ 9:181–185
- El-Fakharany SKM, MA Samy, SA Ahmed, MA Khattab (2012). Effect of intercropping of maize, bean, cabbage and toxicants on the population levels of some insect pests and associated predators in sugar beet plantations. *J Basic Appl Zool* 65:21–28
- El-Samahy MFM, IAI Saad, (2010). Population density of certain piercing sucking pests on three soybean varieties in relation to some leaf characteristic. J Plant Prot Path Mans Univ 1:767–773
- FAO (2017). FAOSTAT database collections. Food and Agriculture Organization of the United Nations, Rome, Italy. http://www.fao.org/faostat/en/data/QC (Accessed: January 2018)
- Fischer ER, BT Hansen, V Nair, FH Hoyt, DW Dorward (2012). Scanning electron microscopy. In: *Current Protocols in Microbiology*, Chapter 2: Unit 2B.2. Wiley, Hoboken, New Jersey, USA
- Gianoli E, S Hannunen (2000). Plasticity of leaf traits and insect herbivory in *Solanum incanum* L. (Solanaceae) in Nguruman, SW, Kenya. *Afr J Ecol* 38:183–187
- Gorman K, F Hewitt, I Denhoim, G Devine (2001). New developments in insecticide resistance in the greenhouse whitefly (*Trrialeurodes* vaporariorum) and the two spotted spider mite (*Tetranychus urticae*) in the UK. Pest Manage Sci 58:123–130
- Grbić, M, TV Leeuwen, RM Clark, S Rombauts, P Rouzé, V Grbić, EJ Osborne, W Dermauw, PCT Ngoc, F Ortego (2011). The genome of *Tetranychus urticae* reveals herbivorous pest adaptations. *Nature* 479:487–492

- Hanley ME, BB Lamont, MM Fairbanks, CM Rafferty (2007). Plant structural traits and their role in anti-herbivore defense. *Perspec Plant Ecol Evol Syst* 8:157–178
- Harish GN, R Singh, GK Taggar (2023). Leaf-mediated response of soybean genotypes to infestation by whitefly, *Bemisia tabaci* (Gennadius). *Plant Genet Resour Character Utiliz* 21:291–297
- Hasanuzzaman ATM, MN Islam, Y Zhang, CY. Zhang, TX Liu (2016). Leaf morphological characters can be a factor for intra-varietal preference of whitefly *Bemisia tabaci* (Hemiptera: Aleyrodidae) among eggplant varieties. *PLoS One* 11:e0153880
- Hassan S (2009). Effect of variety and intercropping on two major cowpea [Vigna unguiculata (L.) Walp] field pests in Mubi, Adamawa State, Nigeria. J Hortic For 1:14–16
- He JF, S Chen, GLV Chen, Y Deng, W Fang (2011). Chrysanthemum leaf epidermal surface morphology and anti-oxidant and defense enzyme activity in response to aphid infestation. J Plant Physiol 168:687–693
- Hegab MA, AE Ibrahium, AA Shahein, JE Abdel-Magid (2014). Susceptibility of certain solanaceous plant varieties to some homopterous insects infestation. J Entomol 11:198–209
- Helmi A, R Rashwan (2015). Susceptibility of some solanaceous plant cultivars to sap-sucking insects infestation and their associated natural enemies. J Plant Prot Path Mans Univ 6:763–781
- Hendawy AS, SKM El-Fakharany, SAA Kassem (2011). Ecological and toxicological studies on *Thrips tabaci* lindeman and associated spiders on onion plantations. *Egypt Biol Pest Cont* 21:337–342
- Holden M (1965). Chlorophylls: In: Chemistry and Biochemistry of Plant Pigment. pp:88–462. Goodwin TW (Ed). Academic press, London
- Islam MT (2019). Phytochemical information and pharmacological activities of Okra (*Abelmoschus esculentus*): A literature-based review. *Phytother Res* 33:72–80
- Jackson ML (1973). Soil Chemical Analysis. Pentice Hall of India Pvt. Ltd., New Delhi, India
- Jakubowska M, R Dobosz, D Zawada, J Kowalska (2022). A review of crop protection methods against the twospotted spider mite—*Tetranychus urticae* Koch (Acari: Tetranychidae)—with special reference to alternative methods. *Agriculture* 12:898
- Jansson J, B Ekbom (2002). The effect of different plant nutrient regimes on the aphid *Macrosiphum euphorbiae* growing on petunia. *Entomol Exp Appl* 104:109–116
- Kamel MS, AM Abou-Zaid, SA Yasin (2019). The Effectiveness of phytochemical components and climatic factors on population fluctuation of the spider mite, *Tetranychus urticae* Koch on Sweet pea and pea crops. J Appl Plant Prot 8:15–21
- Karnowsky MJ (1965). A formaldehyde glutaraldehyde fixative of high osmolarity for use in electron microscopy. *J Cell Biol* 27:137
- Khan AA, M Nissar, AA Kundoo, I Rasool (2020). Sucking pests of temperate vegetable crops. In: Sucking Pests of Crops, pp:341–367. Omkar (Ed). Springer, Singapore
- Khan IA, K Habib, R Akbar, A Khan, M Saeed, A Farid, I Ali, M Alam (2015). Proximate chemical composition of brinjal, *Solanum melongena* L. (Solanales: Solanaceae), genotypes and its correlation with the insect pests in Peshawar. *J Entomol Zool Stud* 3:7–11
- Kharbangar MS, R Hajong, S Choudhury (2015). Total phenol content in thrips infested rice leaves of Khasi Hills. *Entomol Appl Sci Lett* 2:42–46
- Kielkiewicz M, MVD Vrie (1990). Within-leaf differences in nutritive value and defence mechanism in chrysanthemum to the two-spotted spider mite (*Tetranychus urticae*). *Exp Appl Acarol* 10:33–43
- Kostas TE, JS Wilkinson, AD White, JD Cook (2016). Optimization of a total acid hydrolysis based protocol for the quantification of carbohydrate in macro algae. J Algal Biomass Utln 7:21–36
- Kumar D, M Raghuraman, J Singh (2015). Population dynamics of spider mite, *Tetranychus urticae* Koch on okra in relation to abiotic factors of Varanasi region. *J Agrometeorol* 17:102–106
- Kumar R (1984). Insect Pest Control, with Special Reference to African Agriculture. Edward Arnold, London, UK
- Lee YP, T Takabashi (1966). An improved colorimetric determination of amino acids with the use of ninhydrin. *Anal Biochem* 14:71–77

- Leite GLD, GN Jham, M Picanço, AA Azevedo, MD Moreira (2011). Factors influencing insect attack on the common bean. *Trends Entomol* 6:71–75
- Lev-Yadun S (2016). Plants are not sitting ducks waiting for herbivores to eat them. *Plant Signal Behav* 11:e1179419
- Mahamad NIA, SNAA Samah, MNAM Khidzir (2022). Effects of different organic fertilizers on growth and yield potential of Solanum melongena (eggplant) in Malaysia. In: IOP Conf Ser: Earth Environ Sci 1114:012083
- Mustafa AAA, NMTA Mallah (2021). Seasonal activity and sensitivity of some tomato cultivars to *Tetranychus urticae* Koch. NTU J Agric Vet Sci 1:29–37
- Oladosu Y, MY Rafii, F Arolu, SC Chukwu, MA Salisu, BA Olaniyan, IK Fagbohun, TK Muftaudeen (2021). Genetic diversity and utilization of cultivated eggplant germplasm in varietal improvement. *Plants* 10:1714
- Oriani GMA, JD Vendramim, R Brunherotto (2005). Influence of trichomes on ovipositional preference of *Bemisia tabaci* (Genn.) biotype B (Hemiptera: Aleyrodidae) for bean genotypes. *Neotrop Entomol* 34:97–103
- Pedras MSC, EE Yaya (2015). Plant chemical defenses: Are all constitutive antimicrobial metabolites phytoanticipins? Nat Prod Commun 10:209–218
- Peeters PJ (2002). Correlations between leaf structural traits and the densities of herbivorous insect guilds. *Biol J Linn Soc* 77:43–65
- Poe SL (1980). Sampling mites on soybean. In: Sampling Methods in Soybean Entomology, pp:312–323. Kogan M, DC Hezrog (Eds). Springer-Verlag, New York, USA
- Rani AT, K Vasudev, KK Pandey, B Singh (2020). Sucking pests of vegetable crops. In: Sucking Pests of Crops, pp:307–340. Omkar (Ed.). Springer, Singapore
- Salman MS (2007). Comparative toxicological studies of certain acaricides on two-spotted spider mite Tetranychus urticae Koch and its predator Stethorus gilvifrons Mulsant. *Ph.D Thesis*. Plant Protection Department, Faculty of Agriculture, Suez Canal University, Egypt
- Shah B, IA Khan, A Khan, MMU Din, K Junaid, M Adnan, M Shah, SRA Zaman, N Ahmad, R Akbar, W Fayaz, I Ur-Rahman (2016). Correlation between proximate chemical composition and insect pests of maize cultivars in Peshawar. J Entomol Zool Stud 4:312–316

- Singh D, RS Jaglan, R Singh (2002). Leaf morphological characteristics of brinjal in relation to whitefly incidence. *Haryana J Hortic Sci* 31:289–291
- Singleton VL, JA Rossi (1965). Colorimetry of total phenolics with phosphomolybdic phosphotungstic acid reagents. Amer J Enol Vitic 16:144–158
- Steinite I, G levinsh (2003). Possible role of trichomes in resistance of strawberry cultivars against spider mite. Acta Univ Latv 662:59–65
- Suekane R, PE Degrande, EP De Melo, TF Bertoncello, IDSL Junior, C Kodama (2012). Damage level of the two-spotted spider mite *Tetranychus urticae* Koch (Acari: Tetranychidae) in soybeans. *Rev Ceres* 59:77–81
- Tibebu B (2018). Defense mechanisms of plants to insect pests: From morphological to biochemical approach. *Trends Tech Sci Res* 2:555584
- Wahyuni DSC, YH Choi, KA Leiss, PGL Klinkhamer (2021). Morphological and Chemical Factors Related to Western Flower Thrips Resistance in the Ornamental Gladiolus. *Plants* 10:1384
- War AR, AA Buhroo, B Hussain, T Ahmad, RM Nair, HC Sharma (2020). Plant defense and insect adaptation with reference to secondary metabolites. *In: Co-Evolution of Secondary Metabolites*, pp:795– 822. Mérillon JM, K Ramawat (Eds.). Reference Series in Phytochemistry. Springer, Cham, Switzerland
- War AR, MG Paulraj, T Ahmad, AA Buhroo, B Hussain, S Ignacimuthu, HC Sharma (2012). Mechanisms of plant defense against insect herbivores. *Plant Signal Behav* 7:1306–1320
- Ward A, S Morse, I Denholm, N McNamara (2002). Foliar insect pest management on cowpea (*Vigna ungiculata* (L.) Walpers) in simulated varietal mixtures. I. The suitability of partial insecticide applications. *Field Crops Res* 79:53–65
- Wehner TC, N Guner (2004). Growth stage, flowering pattern, yield, and harvest date prediction of four types of cucumber tested at 10 planting dates. *Acta Hortic* 637:223–230
- Yactayo-Chang JP, HV Tang, J Mendoza, SA Christensen, AK Block (2020). Plant defense chemicals against insect pests. Agronomy 10:1156
- Yadav S, M Rathee (2020). Sucking pests of crops sucking pests of crops. In: Sucking Pests of Crops, pp:193–238. Omkar (Ed). Springer Nature, Singapore